



Batteries, Battery chargers and Accessories

We are a Company specialized in the distribution and processing of exclusive products in the field of batteries.

A single partner saves time and money.



The **central warehouse** is equipped with an integrated logistics system to 2500 pallet spaces, to deliver shipments within 24 hours of receiving your order.



Not only a **quality battery** but also a **correct battery charger** along with the **best accessories** to ensure energy over time.



All **products on the catalogue** are managed in stock. Distributors have access to our availabilities in real time.



98% of our customers

are satisfied with our service and products.



The REGENERATION of the batteries with WARRANTY is an absolute innovation in the field.



Union Battery Service has a certified strength index among the highest in the sector:

we are not interested in the hit and run, but in following our customers over time.

ENERGY, EVERYWHERE, ALWAYS, SOON






OFF LINE

Commercial Assistance

The sales department is at complete disposal to ensure customers timely and complete responses, make quotations and place prompt orders.

ON LINE

The new website contains any technical information necessary for the purchase. A search engine will guide you to choose the right battery; detailed data sheets on each product can be downloaded immediately.

















AGM MAINTENANCE FREE BATTERIES

Zenith ZGL

APPLICATIONS

- UPS
- Toys
- Marine/RV
- Alarm System
- Telecommunication



This series of **batteries is not suitable for cyclic applications**.

If used in boating / RV applications, the battery pack capacity must be sized so that the discharge current does not exceed 0.2C/20h (i.e. Max. 20A discharge of 100Ah / 20h of battery). This allows the battery to gain a reasonable autonomy and more acceptable battery life.

- Never discharge more than 80%. Deeper discharges void any warranty
- For starter batteries we suggest our ZPC series (page 9)







WEIGHT

(KG)

PALLET

QUANT.

CODE	v	САРА	CITY	0	IMENSI	ONS (mm	ı)	TEDMINIAL
CODE	V	Ah/20h	Ah/5h	L	w	Н	TOTAL H	TERMINAL
Battery 6V								

ZGL060016	6	5,00	4,25	70,0	47,0	100,0	107,0	F1	0,75	420
ZGL060020	6	7,00	5,95	151,0	34,0	94,0	100,0	F1	1,10	420
ZGL060026	6	12,00	10,20	151,0	50,0	93,0	98,0	F1	1,86	264

Battery 12V to 22Ah



ZGL120005	12	1,20	1,02	97,0	43,0	52,0	58,0	F1	0,60	420
ZGL120010	12	2,00	1,70	178,0	35,0	60,0	66,0	F1	0,87	420
ZGL120014	12	2,40	1,94	178,0	35,0	61,0	67,0	F1	0,97	420
ZGL120020	12	3,20	2,45	134,0	67,0	59,5	66,0	F1	1,30	420
ZGL120024	12	5,00	4,45	90,0	70,0	101,0	107,0	F1	1,54	420
ZGL120026	12	7,20	6,12	151,0	65,0	93,5	100,0	F1	2,10	360
ZGL120027	12	7,20	6,12	151,0	65,0	93,5	100,0	F2	2,10	360
ZGL120028	12	8,50	6,95	151,0	65,0	94,0	100,0	F2	2,30	360
ZGL120032	12	12,00	10,70	151,0	99,0	95,0	101,0	F2	3,40	200
ZGL120034	12	18,00	16,00	181,0	77,0	167,0	167,0	M5	5,60	128
ZGL120035	12	18,00	15,30	180,0	75,0	167,0	167,0	F3	5,50	128
ZGL120036	12	22,00	18,70	181,0	77,0	167,0	167,0	M5	6,35	128

Battery 12V from 26Ah to 100Ah

ZGL120042	12	26,00	24,00	165,0	176,0	125,0	125,0	M6	8,20	80
ZGL120048	12	35,00	29,80	193,5	130,0	166,5	166,5	M6	10,50	75
ZGL120054	12	45,00	38,30	198,0	166,0	171,0	171,0	M6	13,50	60
ZGL120058	12	55,00	48,00	230.0	138,0	210,0	215,0	M6	17,30	60
ZGL120062	12	65,00	57,00	349,5	166,0	174,0	174,0	M6	23,00	48
ZGL120070	12	80,00	68,00	260,0	169,0	211,0	215,0	M6	24,50	36
ZGL120073	12	90,00	75,00	349,5	166,0	174,0	174,0	M6	24,00	48
ZGL120077	12	100,00	83,00	306,0	169,0	210,0	215,0	M6	29,00	36
ZGL120078	12	100,00	85,00	328,0	172,0	215,0	219,0	M8	31,00	36

Battery 12V from 120Ah to 260Ah

_



ZGL120085	12	120,00	102,00	327,0	172,0	217,0	222,0	M8	31,20	36
ZGL120086	12	135,00	118,00	341,0	173,0	283,0	287,0	M8	40,00	24
ZGL120088	12	160,00	136,00	483,0	170,0	240,0	240,0	M8	46,00	24
ZGL120092	12	200,00	170,00	530,0	209,0	215,0	219,0	M8	52,00	18
ZGL120098	12	260,00	221,00	520,0	269,0	220,0	223,0	M8	73,20	12

> for details refer to the data sheets on our website

To consult the terminals, go to page 27



AGM MAINTENANCE FREE BATTERIES



APPLICATIONS

- Scrubbers
- Sweepers
- Golf cars
- Electric Boats
- Electric Scooters
- Renewable Energy
- Vehicles for Disables
- All electric vehicles
- Marine
- RV Service
- Lighting towers

WARRANTY

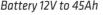
- See battery data sheets for proper charge cycle and charger set-up
- Never discharge more than 80%. Deeper discharges void any warranty







CODE	MODEL		САРА	λοιτγ	DI	MENSI	ONS (m	m)	TEDMINIAL	WEIGHT	PALLET
CODE	MODEL	V	Ah/20h	Ah/5h	L	w	Н	Total H	TERMINAL	(Kg)	QUANTITY
Battery 6V-8	V										
ZL060100	-	6	200	170	306,0	169,0	220,0	226,0	M8	27,0	36
ZL060110	GC105	6	225	182	260,0	180,0	245,0	250,0	M8	30,5	36
ZL060115	DIN	6	245	200	245,0	187,0	275,0	275,0	M8	31,5	36
ZL060125	305	6	335	275	295,0	178,0	345,0	368,0	DT	45,0	22
ZL060130	L16	6	410	320	295,0	180,0	405,0	425,0	DT	55,0	22
ZL080110	GC875	8	180	150	261,0	182,0	270,0	275,0	M8	34,0	24
Battery 12V t	o 45Ah	_									



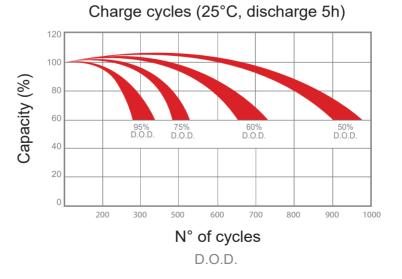
ZL120110	-	12	13	11	151,0	99,0	95,0	101,0	F2	4,2	200
ZL120120	-	12	24	18	181,0	77,0	167,0	167,0	M5	5,8	128
ZL120130	-	12	26	22	165,0	174,0	125,0	125,0	M6	8,4	80
ZL120135	-	12	36	28	196,0	131,0	145,0	165,0	M6	10,8	75
ZL120150	-	12	45	35	198,0	166,0	174,0	174,0	M6	14,5	60

Battery 12V from 55Ah to 130Ah

ZL120155	-	12	55	47	230,0	138,0	210,0	215,0	M6	18,3	60
ZL120165	-	12	75	65	349,5	166,0	174,0	174,0	M6	23,0	48
ZL120175	24	12	86	76	260,0	169,0	215,0	219,0	M6	26,0	48
ZL120185	27	12	110	90	306,0	170,0	210,0	215,0	M8	30,5	36
ZL120190	31	12	130	105	331,0	175,0	215,0	215,0	M8	33,0	36

Battery 12V from 140Ah to 260Ah

ZL1201105	DIN	12	140	115	340,0	172,0	280,0	285,0	M8	39,5	24
ZL1201106	DIN	12	140	115	340,0	172,0	280,0	300,0	AP	39,5	24
ZL1201115	-	12	160	125	484,0	171,0	241,0	241,0	M8	46,0	24
ZL1201120	4D	12	200	160	532,0	206,0	216,0	221,0	M8	59,6	18
ZL1201135	8D	12	220	180	522,0	240,0	219,0	224,0	M8	65,8	18
ZL1201145	8D	12	260	215	521,0	269,0	220,0	228,0	M8	77,8	12







AGM MAINTENANCE FREE BATTERIES



APPLICATIONS

• Boat cranking

- Boat thruster
- Boat service

Complete Triple purpose batteries for leisure marine

- See battery data sheets for proper charge cycle and charger set-up
- Never discharge more than 80% D.O.D. Deeper discharges void any warranty



CODE	V	CAPACITY	CRANKING "EN"		DIMENSI	ONS (n	nm)	TERMINAL	DOI	WEIGHT	PALLET	
CODE	V	V Ah/20h	CCA (-18°C)	L	w	н	Total H	TERMINAL	POL.	(Kg)	QUANTITY	
ZLM120075	12	100	920	330	174	222	242	M10+AP	DX	32,0	36	
ZLM120100	12	200	1200	510	223	220	242	M10+AP	SX	57,0	18	



AGM MAINTENANCE FREE BATTERIES

Zenith ZPC

HIGH CRANKING CURRENT PROFESSIONAL USE

APPLICATIONS

- Booster/starter
- Starter: Start/Stop Car; Antique Car; Boats; RV; Farm machinery; Military vehicles; Trucks
- · Boat thruster
- · Hi-Fi car

WHY CHOOSING A ZPC BATTERY?

- 30% cranking power more than normal starter batteries
- AGM technology for increased resistance to vibration
- Hybrid: **in some cases**, they can also be used for deep-cycle use



CODE	v	CAPACITY	CRANKIN	IG "EN"		DIMENSI	ONS (n	1m)	TERMINIAL	DOL	WEIGHT	PALLET
CODE	V	Ah/20h	CCA (-18°C)	CA (0°C)	L	w	н	Total H	TERMINAL	POL.	(Kg)	QUANTITY
ZPC120020	12	20	230	310	181	77	158	167	M5	DX	5,75	144
ZPC120025	12	28	410	530	165	176	125	125	M8	DX	10,7	84
ZPC120030	12	30	450	550	250	97	142	156	M6	DX	10,0	75
ZPC120051	12	65	825	1000	260	171	185	207	AP	SX	20,9	42
ZPC120065	12	100	965	1170	307	169	214	237	DT	SX	32,2	36
ZPC120075	12	110	1100	1360	330	173	215	236	M10	DX	34,5	36



GEL SEALED BATTERIES



APPLICATIONS

- Scrubbers
- Sweepers
- **Electric Boats** •
- Electric Scooters
- Vehicles for Disables
- All electric vehicles
- Electric scissor lift

- Excellent performance at high discharge current
- 700 cycles (80% D.O.D.)
- Gel maintenance free block batteries
- See battery data sheets for proper charge cycle and charger set-up
- Never discharge more than 80% D.O.D. Deeper discharges void any warranty




CODE	USA	v	CAPA	CITY	DIMEN	SIONS	(mm)	TERMINAL	WEIGHT	PALLET
LODE	MODEL		Ah/20h	Ah/5h	L	w	н	TERMINAL	(Kg)	QUANTITY
ETG06180	-	6	210	184	242,0	186,0	274,0	M8	32,0	36
ETG06240	305	6	280	245	302,0	178,0	349,0	M8	45,0	22
ETG1245	34	12	51	46	254,0	168,0	177,0	M6	18,0	48
ETG1252	BCI34	12	61	54	254,0	168,0	177,0	M6	21,0	48
ETG1266	BCI24	12	78	71	254,0	168,0	204,5	M6	25,0	48
ETG1276	BCI31	12	94	85	329,0	170,0	207,0	M8	32,0	36
ETG12105	BCI21	12	123	108	329,0	170,0	260,0	M8	42,0	36

For details refer to the data sheets on our website

To consult the terminals, go to page 27

AGM MAINTENANCE FREE BATTERIES















BATTERIES



12

GSYUASA

6 225 185 447 115



DCB145-6	530	145	260	215	ET	259	179	264	295	33,0	36
					8 volt						
DCB875-8	295	75	170	145	ET	262	181	245	276	29,0	36
					12 volt						
DCB1275-12	290	70	150	125	ET	329	181	245	276	37,5	24







For details refer to the data sheets on our website

for numer of cycles go to the page 15



LITHIUM LiFeP04 BATTERY PACKS

Zenith LITHIUM

APPLICATIONS

Vehicles for Disables

Renewable Energy

Marine/RV

Golf Cars

Scrubbers

SweepersScissor lift

•

•

Electric Boats



MAINTENANCE FREE: maintenance is not required.

SUPERIOR LIFETIME: the number of charge-discharge cycles is considerably higher than lead-acid batteries, so "cost per cycles" is lower.

LIGHT: they are up to 70% lighter than lead-acid batteries. Only a minimum amount of the whole battery energy is employed to move the battery itself so the vehicle autonomy is greater .

FAST CHARGE: they can be fully charged in 2hr (**always** use the proper battery charger). Vehicles, where they will be installed, will increase their productivity/autonomy.

• Always ask the UNION BATTERY SERVICE authorization if you want to use them in parallel



Dimensions are completely suitable whit those of lead batteries for easy interchanges *Batteries in a metal case, complete with display Tolerance dimensions +/- 2 - 4 mm



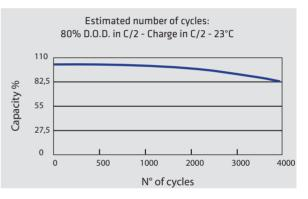
▶LITHIUM BATTERY PACKS "LIFePO4", COMPLETE WITH ELECTRONIC CONTROL BMS

CODE	v	Ah	KWh		CHARGE			DISCH	ARGE			ENSI (mm)		Weight	CAN	Certification	PALLET
CODE	v	AII	KVVII		Recommended V	Max A	Min V	Max A	Max A for 15"	Max A for 3"	L	w	н	(Kg)	BUS	UN 38.3	QUANTITY
ZLI012035*	12,8	50	0,64	14,6	13.9	25	2.7V/cell	50	100	200	195	165	165	8,0	NO	NO	15
ZLI012051	12,8	100	1,28	14,6	13.9	50	2.7V/cell	100	150	250	165	330	170	14,0	NO	SI	10
ZLI012100	12,8	200	2,56	14,6	13.9	100	2.7V/cell	200	250	400	170	340	280	28,0	NO	SI	5
ZLI024036*	25,6	50	1,28	29,2	27.8	25	2.7V/cell	50	100	250	165	330	170	14,0	NO	SI	10
ZLI024065	25,6	100	2,56	29,2	27.8	50	2.7V/cell	100	200	400	170	340	280	27,5	SI	SI	5
ZLI024070	25,6	100	2,56	29,2	27.8	50	2.7V/cell	100	200	400	555	131	275	27,5	SI	SI	5
ZLI024100	25,6	200	5,12	29,2	27.8	100	2.7V/cell	200	250	400	200	554	280	50,5	SI	SI	3
ZLI036065	38,4	100	3,84	43,8	41.7	50	2.7V/cell	100	200	400	200	420	280	38,0	SI	SI	5
ZLI036065.INOX	38,4	100	3,84	43,8	41.7	50	2.7V/cell	100	200	400	200	420	280	38,0	SI	SI	5
ZLI048060	51,2	100	5,12	58,4	55.6	50	2.7V/cell	100	200	400	305	344	280	48,0	SI	SI	3

*not parallelable

> for details refer to the data sheets on our website

Max	-15°C / +60°C
	15 C / 100 C
Working	-10°C/+45°C
Max	0°C / +55°C
Working	+5°C / +40°C
Yearly	0°C / 35°C
Monthly	-20°C / 45°C
	Max Working Yearly



The capacity is constant in lithium battery: it does not change at different discharge current rates (see the table)

	NOMI	NAL CAPACITY = REAL CAPACITY					
		Estimate a	utonomy				
Comparative	Constant current discharge	ZL1201120 (12V 200Ah/20h)	ZLI12100 (12V/200Ah)				
	10Amp	20h	20h				
Table	20Amp	9h	10h				
labic	30Amp	5h	6h 30min				
	40Amp	3h 40min	5h				
GM-LITIUM	50Amp	Зh	4h				
	60Amp	2h 30min	3h 30min				
order to facilitate the correct	70Amp	2h	2h 50min				
mensioning	80Amp	N.C.	2h 30min				
-	100Amp	N.C.	2h				
	150Amp	N.C.	1h 20min				
	200Amp	N.C.	1h				

N.C*: Discharge current not compatible with the battery

SUITABLE BATTERY CHARGERS

BATTERY	"FAST"	CHARGE	"NORMAL	" CHARGE	"SLOW"	CHARGE
CODE	Model	Time	Model	Time	Model	Time
ZLI012035			ZHF1225.LH	2h 10min.		
ZLI012051			ZHF1225.LH	2h 10min.		
ZLI012100					ZHF1225.LH	8h 20min
ZLI024036	ZHF2430.LH	1h 50min.	ZHF2420.LH	2h 40min.		
ZLI024065	ZHF2460.LH	1h 50min.	ZHF2430.LH	3h 10min.	ZHF2420.LH	5h 15min.
ZL1024070	ZHF2460.LH	1h 50min.	ZHF2430.LH	3h 10min.	ZHF2420.LH	5h 15min.
ZLI024100	ZHF2490PFC.LH	2h 15min.	ZHF2460.LH	3h 40min.	ZHF2430.LH	6h 50min.
ZL1036065	ZHF3670.PFC.LH	2h 15min.	ZHF3640.LH	2h 45min.	ZHF3620.LH	5h 15min.
ZL1048060	ZHF4855PFC.LH	2h	ZHF4830.LH	3h 40min.		

recharge times considered with 100% discharged batteries



Zenithum DISPLAY FOR LITHIUM BATTERIES

Zenith LITHIUM Display

DISPLAY FOR LITHIUM BATTERIES

We have created for Zenith Lithium series an external display that shows to users some key parameters such as:

LITHUM Display

- Battery voltage
- Charging current indication
- Discharge current indication
- State of charge (S.o.C.) of the single battery
- Total state of charge (S.o.C.) of several batteries in parallel
- Battery temperature
- Remaining autonomy in relation to current absorption
- Error status

Fixing holes

Blocking relay for low battery

Wireless

connectior

Wireless connectivity

Zenith Lithium display APP (Android) for remote viewing on phone or tablet



Input battery connection and Output Blocking relay



Output USB



ON/OFF button for switching on, off and programming

CODE	DIME	ISIONS	i (mm)	WEIGHT	FIXING	SCREEN	OUTPUT BLOCKING RELAY	OUTPUT USB		
CODE	L	w	н	(g)	HOLES	SUREEN	OUTPUT BLOCKING RELAY	UUTPUT USB		
ZLI-DISPLAY	135	22	90	157	4 through holes Ø 3.6 mm	TFT 3.5"	3-pole connector (COM, NA, NC) for blocking relay (activates when battery SoC falls below 20%, disabled when battery SoC rises above 50%)	USB2 socket for charging external batteries (telephone, tablet, ecc)		



DISPLAY CABLES

CODE	DESCRIPTION
ZLIDISPCAB1.5	Lithium display cable 1,5 m
ZLIDISPCAB3	Lithium display cable 3 m
ZLIDISPCAB6	Lithium display cable 6 m
ZLIDISPCAB12	Lithium display cable 12 m

BATTERY CHARGERS FOR LITHIUM BATTERIES



WARRANT

Zenith High Frequency

AUTOMATIC HIGH FREQUENCY BATTERY CHARGERS Specific for lithium batteries recharging



- The nominal output current is CONSTANT CURRENT.
- All devices are endowed with power cable (SHUKO 16A mains plug included where possible).
- All devices are supplied with output cables of 2,5MT, but WITHOUT the connector to the battery.
- The battery connectors are supplied on request.
- Mains supply: single-phase 185V/265V three-phase 340V/460V.
- Frequency: 47/62 Hz
- Efficiency: single-phase >85% three-phase >90%
- Reccommended temperature at work: -10°C / +50°C
- Voltage and current values are programmable, please verify on the data sheet.
- Compatible only and exclusively with Zenith Lithium series batteries



COMPLETE WITH BUTTON FOR Reactivation 'BMS' Battery

	OUT	PUT		MAINS	DIME	(mm)	WEIGHT	
CODE	v	Α	Kw	VOLTAGE	DINIE		()	Kg
	v	A		[A] - 230V	L	W	н	115
ZHF1225.LH	12	25	0,45	3,2	233	120	64	1,3
ZHF2420.LH		20	0,67	4,6	233	120	64	1,5
ZHF2430.LH	24	30	1,00	7,0	259	145	79	2,3
ZHF2460.LH		60	2,00	12,0	329	174	96	3,9
ZHF3620.LH	36	20	1,00	6,9	259	145	79	2,3
ZHF3640.LH	36	40	2,00	12,0	329	174	96	3,9
ZHF4830.LH	48	30	2,00	12,0	329	174	96	3,9
		Sing	gle-pł	nase with P.F.	С.			
ZHF2490.PFC.LH	24	90	3,1	13A 240V	420	303	100	7,2
ZHF3670.PFC.LH	36	70	3,6	16A 230V	420	303	100	7,2
ZHF4855.PFC.LH	48	55	3,7	16A 230V	420	303	100	7,2
			Thr	ee-phase				
ZHF48120T.LH	48	120	8,1	15,6	540	340	130	11,5

It is possible to realize models on demand



BATTERY CHARGERS HIGH FREQUENCY

Zenith High Frequency

AUTOMATIC HIGH-FREQUENCY BATTERY CHARGERS

STABILIZED: the charge is always optimal even in case of wide mains voltage variations.

The use of very long extension cables does not compromise the correct battery charge.

The minimum mains voltage is 185V and the maximum is 265V.

LIGHT AND COMPACT: the high frequency technology allows to minimize the weight and size.

VERSATILE: all devices allow an easy on board installation (electricity presence block and minimum battery voltage block).

EASY: the charge cycle automatically starts by inserting the mains plug.

The microprocessor checks the battery charge level and the following charge cycle duration.

RELIABLE: the protecting resin enveloping the card protects the circuits from oxidation. It is endowed with a protective rooftop (NO PFC).

DATA MEMORY: the main information related to charge cycles are stored in the battery charger memory. Therefore, the user's behavior during charge / discharge phases can be easily retraced and warranty costs can be substantially reduced.

FLEXIBLE: with the **MP TOP II** programmer you can set the battery charger for the charge of lead-acid or sealed batteries (GEL, AGM). Moreover, you can select the capacity of the battery to be charged (within the limits set for every model).





- The nominal output current is CONSTANT CURRENT.
- The manufacturer provides the recharge of the indicated capacities, within recommended times, with 80% of batteries discharge.
- Lower discharges involve lower charging times.
- The programming of these devices allows them to be adapted for the charge of any battery brand.
- All devices are endowed with power cable (SHUKO 16A mains plug included where possible).
- All devices are supplied with output cables of 2,5MT, but WITHOUT the connector to the battery.
- The battery connectors are supplied on request.
- Mains supply: single-phase 185V/265V three-phase 340V/460V.
- Frequency: 47/62 Hz.
- Efficiency: single-phase > 85% three-phase >90%
- Recommended temperature at work: -10°C / +50°C.
- Batteries minimum voltage to allow the charge to start: 1,00 V/cell.

SINGLE-PHASE

	OUT	PUT			RECH	ARGEA	BLE BA	TTERIE	S				DIMENSIONS (mm)			
					LEAD	-ACID			SE	ALED		MAINS	DIME	NUDICIN	(inm)	WEIGHT
CODE	v		8	h	11	h	13	3h		I2h	Kw	VOLTAGE				(Kg)
	V	A	Ah/C	5 min	Ah/C	5 min	Ah/C	5 min	Ah/	C5 min		(A) – 230V	L	w	н	(ivg)
			min	max	min	max	min	max	min	max						
ZHF1212		12	30	80	30	120	30	140	30	120	0,23	1,8	233	120	64	1,3
ZHF1212.C	12	12			cic	lo "IUoL	l" - 2,43	/2,25			0,23	1,8	233	120	64	1,3
ZHF1225	12	25	100	160	100	240	100	300	100	240	0,45	3,2	233	120	64	1,3
ZHF1225.C		25			cic	lo "IUoL	l" - 2,43	/2,25			0,45	3,2	233	120	64	1,3
ZHF2412		12	30	80	30	120	30	140	30	120	0,41	3,0	233	120	64	1,3
ZHF2420	24	20	80	120	80	200	80	240	80	200	0,67	4,6	233	120	64	1,5
ZHF2430	24	30	120	180	120	300	120	360	120	300	1,00	7,0	259	145	79	2,3
ZHF2460		60	180	360	180	600	180	720	180	600	2,00	12,0	329	174	96	3,9
ZHF3620	36	20	80	120	80	200	80	240	80	200	1,00	6,9	259	145	79	2,3
ZHF3640	50	40	160	240	160	420	160	480	160	420	2,00	12,0	329	174	96	3,9
ZHF4815	48	15	60	100	60	160	60	180	60	160	1,00	6,8	259	145	79	2,3
ZHF4830	40	30	120	180	120	300	120	360	120	300	2,00	12,0	329	174	96	3,9
ZHF6020	60	20	80	120	80	200	80	240	80	200	1,70	12,0	329	174	96	3,9
ZHF7220	72	20	80	120	80	200	80	240	80	200	2,00	12,0	329	174	96	3,9
ZHF8020	80	20	80	120	80	200	80	240	80	200	2,10	14,0	329	174	96	3,9
ZHF8420	84	20	80	120	80	200	80	240	80	200	2,10	14,5	329	174	96	3,9
						SIN	IGLE-F	PHASE	with I	P.F.C.						
ZHF2490.PFC	24	90	270	540	270	900	270	1080	270	900	3,1	13A 240V	420	303	100	7,2
ZHF3660.PFC	36	60	180	360	180	600	180	720	180	600	3,1	13A 240V	420	303	100	7,2
ZHF3670.PFC	30	70	180	420	180	720	180	840	180	720	3,6	16A 230V	420	303	100	7,2
ZHF4845.PFC		45	180	270	180	480	180	540	180	480	3,1	13A 240V	420	303	100	7,2
ZHF4855.PFC	48	55	180	330	180	540	180	660	180	540	3,7	16A 230V	420	303	100	7,2
ZHF4865.PFC		65	180	420	180	660	180	780	180	660	4,4	20A 230V	420	303	100	7,2
ZHF7230.PFC	72	30	120	180	120	300	120	360	120	300	3,1	13A 240V	420	303	100	7,2
ZHF7240.PFC	12	40	120	240	120	420	120	480	120	420	4,1	20A 240V	420	303	100	7,2
ZHF8030.PFC	80	30	120	180	120	300	120	360	120	300	3,4	20A 240V	420	303	100	7,2
ZHF8040.PFC	80	40	120	240	120	420	120	480	120	420	4,5	20A 240V	420	303	100	7,2

THREE-PHASE

	OU	TPUT			RECH	ARGEA	BLE BA	TTERIE	S				DIME	NSIONS	(mm)	
					LEAD	-ACID			SE	ALED		MAINS	DIME		(1111)	WEIGHT
CODE	v	Α	8	h	11	lh	13	Bh	1	2h	Kw	VOLTAGE				(Kg)
	V	A .	Ah/C	5 min	Ah/C	5 min	Ah/C	5 min	Ah/(.5 min		(A) – 400V	L L	W	н	(15)
			min	max	min	max	min	max	min	max						
ZHF24120T	24	120	360	780	360	1200	360	1400	360	1200	4,0	7,8	540	340	130	10,9
ZHF24240T	24	240	720	1400	720	2400	720	2800	720	2400	8,0	15,6	591	435	265	21,5
ZHF3680T		80	300	480	300	840	300	960	300	840	4,0	7,8	540	340	130	11,3
ZHF36120T	36	120	360	780	360	1200	360	1400	360	1200	6,0	11,5	540	340	130	11,5
ZHF36160T	36	160	600	960	600	1600	600	2000	600	1600	8,0	15,6	540	340	130	15,8
ZHF36240T		240	720	1400	720	2400	720	2800	720	2400	12,0	23,0	591	435	265	23,0
ZHF4865T		65	180	420	180	660	180	780	180	660	4,3	8,5	540	340	130	10,9
ZHF4880T		80	300	480	300	840	300	960	300	840	5,3	10,5	540	340	130	11,3
ZHF48120T	48	120	360	780	360	1200	360	1400	360	1200	8,1	15,6	540	340	130	11,5
ZHF48160T		160	600	960	600	1600	600	2000	600	1600	10,6	21,0	540	340	130	15,8
ZHF48240T	1	240	720	1400	720	2400	720	2800	720	2400	16,2	31,2	591	435	265	23,0
ZHF7280T		80	300	480	300	840	300	960	300	840	8,0	15,6	540	340	130	12,3
ZHF72120T	72	120	360	780	360	1200	360	1400	360	1200	12,0	23,4	540	340	130	15,8
ZHF72160T]	160	600	960	600	1600	600	2000	600	1600	16,0	31,2	591	435	265	24,7
ZHF8080T		80	300	480	300	840	300	960	300	840	8,5	16,0	340	340	130	12,3
ZHF80120T	80	120	360	780	360	1200	360	1400	360	1200	12,8	24,0	540	340	130	15,8
ZHF80160T		160	600	960	600	1600	600	2000	600	1600	17,6	32,0	591	435	265	24,7



BATTERY CHARGERS CONVENTIONAL MGX-MORI

MGX Memory Charger

SINGLE-PHASE AUTOMATIC TRADITIONAL CHARGER



STABILIZED: optimal charge even in presence of wide fluctuations in the mains voltage (min. 185V - max. 265V).

TRADITIONAL: these devices are of a traditional type (not high frequency).

EASY: the charge cycle takes place automatically, by simply connection the battery. The microprocessor checks the level of batteries discharge and the charge times.

DATA MEMORY: the main information related to charge cycles is stored in the battery charger memory. Then, the user's behavior during charge/discharge phases can be easily reconstructed and warranty costs are dramatically reduced.

FLEXIBLE: with the MP TOP II programmer it is possible to set the battery charger for the charge of both lead-acid and sealed batteries (GEL, AGM).

RELIABLE: 2 years warranty

Dimensions: 305 x 160 x h 127 mm *385 x 200 x h 147 mm

- The nominal output current is CONSTANT CURRENT.
- The manufacturer guarantees the charge of recommended capacities, within 10-13 hours, with 80% of batteries discharge.
- Lower discharges involve lower charging time.
- The programming of these devices allows them to be adapted for the charge of any battery brand.
- All devices are endowed with SHUKO power cable.
- All devices are supplied with output cables, but WITHOUT the connector to the battery
- The battery connectors are supplied on request

		INPUT			0	UTPUT	RECHA	ARGEAB	LE BATT	ERIES						
CODE	PHASE	v	Hz	v	А	CYCLE	LEAD	-ACID		LED /GEL)	Kw	VULIAGE	DIME	(mm)	WEIGHT Kg	
	PHAJE	V	ΠZ	V	^	CTULE	Ah/C5 min		Ah/C5 min	Ah/C5 max		[A] - 230V	L	w	Н	
MGX1210	1	185/265	50/60	12	10	IWoU/IUoU	100	120	80	100	0,18	1,3	305	160	127	5,6
MGX1215	1	185/265	50/60		15	IWoU/IUoU	130	180	110	150	0,29	1,9	305	160	127	6,2
MGX2410	1	185/265	50/60		10	IWoU/IUoU	100	120	80	100	0,36	2,5	305	160	127	7,4
MGX2415	1	185/265	50/60]	15	IWoU/IUoU	130	180	110	150	0,54	3,7	305	160	127	9,1
MGX2420	1	185/265	50/60	24	20	IWoU/IUoU	190	240	160	200	0,72	5,0	305	160	127	12,0
MGX2425	1	185/265	50/60	1	25	IWoU/IUoU	250	300	210	250	0,90	6,0	385	200	147	13,8
MGX2430	1	185/265	50/60]	30	IWoU/IUoU	310	360	260	300	1,10	7,4	385	200	147	18,5
MGX3620	1	185/265	50/60	36	20	IWoU/IUoU	190	240	160	200	1,10	7,4	385	200	147	15,8
MGX3625	1	185/265	50/60	36	25	IWoU/IUoU	250	300	210	250	1,40	9,3	385	200	147	18,4

BATTERIES Regenerator

Battery egenerator

cod: REGEN.01 dim: 300 x 200 x 460h

weight: 7kg

Battery Regenerator

Your battery will no longer be a mystery!

How many batteries did you replace without knowing if they could be still used? How many batteries did you replace under commercial warranty? How many batteries did you have to throw because they were old?

The BATTERY REGENERATOR allows you to work independently and to eliminate these costs. It pays itself in 6 months of actual work!*

The innovative device for the **treatment of lead-acid batteries**, **modular**, is now available to **everyone**!

The integrated solution of the discharge + multi-voltage charger allows to realize a variety of activities in a simple and **automatic** way.

The device is **portable** and it is possible to perform tests directly at the customer or at the installation.

The data collected will be easly transferred to a PC in order to elaborate and print.

What kind of batteries can you deal with Battery Regenerator?

- Lead acid starter batteries (MF and SMF) at 12 Volt.
- AGM starter batteries at 12 Volt.
- AGM stand-by batteries at 6 Volt or at 12 Volt.
- Lead acid batteries (both tubolar and flat), for cycle use, 6/8/12 Volt.
- AGM batteries for cycle use, 6/8/12 Volt.

How does the Battery Regenerator work?

Three simple actions are needed and the rest happens automatically:

- Choose the activity from the 5 options.
- Set the data of the battery to deal.
- START

What can you do with the Battery Regenerator?

• Equalize/balance new batteries before the installation.

WARRANTY

- Refresh the batteries in stock.
- Regenerate batteries used incorrectly.
- Check the batteries and status: discharge in 20h, 5h and 2h.
- Cycle new batteries to check their performance over time: 20h, 5h and 2h.

Who needs the Battery Regenerator?

To all the companies that work with modular batteries:

- Dealers/renters of cleaning machines.
- Resellers/renters of scissor lift.
- Resellers/renters of golf cars and/or electric vehicles for touristic village and resorts.
- Resellers/renters of camper.
- Resellers of lead batteries in general.
- Maintainers/ installers of batteries for continuty groups, UPS and telephone switchboards.
- Installers/maintainers of boat.
- Resellers/maintainers of vehicles for the elderly and disabled.

Download the app for Android




Minimum requirements: Windows 10 32/64 Bit versions or Android min. 8.0



BATTERIES Regenerator

1. Check the batteries and status

- It can be done on a new battery, check the correctness of the declared data, and also on an used battery to check its status/conditions.
- It consist of a fully automatic charge/discharge/charge cycle.
- The discharge current is constant.
- The discharge cycle involves 100% battery discharge.
- Depending on the type of battery and the application, the discharge capacity can be checked in 20 hours, 5 hours and 2 hours.
- The report with the result can be saved in PDF and printed.
- Duration varies by test, between 12 hours and 48 hours ca.

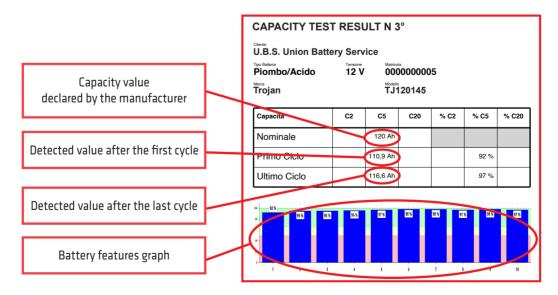


2. Charging and discharging cycle sequence ("cycling" battery) *

- It is generally made on a new battery and for cyclic use (DEEP-CYCLE) in order to check its behaviour over time.
- It is possible to set up to 10 charge/discharge.
- The discharge current is constant.
- The discharge cycle involves discharging the battery 100%.

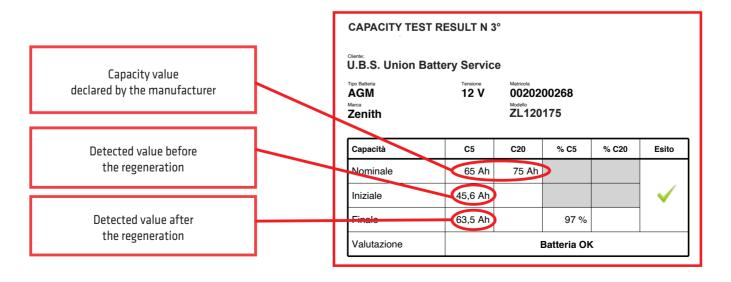
* do not do this activity on lead acid starter batteries.

- Depending on the type of battery and the application, the discharge capacity can be checked.
- The report with the result can be saved in PDF and printed.
- Duration varies according to the number of cycles set, keeping in mind that each cycle can be about 15-35 hours.



BATTERIES REGENERATOR

- The activity is absolutely indispensable to guarantee a longer life of the batteries, especially when installing multiple units connected together in series or in parallel.
- The aim is to make the batteries "homogeneous" with each other, especially if they are produced at different times and stored in different ways.
- 4. Refresh the batteries in stock
- This is a charger/micro discharge/charge sequence specially developed to try to restore the original characteristics, on batteries that have been in stock for a certain time.
- 5. Regenerate batteries used incorrectly
- Warning: regeneration treatment is absolutely recommendable even on batteries in use, still working, in order to prevent deterioration: "Regenerates time and time savings". The earlier it is done, the greater % success rate will be.
- It can be applied on any type of used lead battery.
- NOT all batteries subjected to treatment will give a positive result.
- It is preferable for AGM batteries to carry out a capacity test after a faw days from the end of the regeneration process, which has a positive result.
- It uses a specific algorithm that manages the sequence of charges/discharges.
- The algorithm adapts to the behaviour of the battery during the process.
- Duration varies form 24 hours to 120 hours.
- The result report can be saved in PDF and printed.



It remains essential that the batteries must still be of the same

IORI RADDRIZZATORI

power to work

• The cycle lasts about 5 - 10 hours.

No report is expected.

- brand and model.
- The cycle lasts about 7 20 hours.
- No report is expected.



BATTERY CHARGER MULTIFUNCTION

Power-Switch Multisystem

HIGH FREQUENCY SINGLE-PHASE MULTI-VOLTAGE BATTERY CHARGER, IDEAL FOR "REFRESH" CHARGES

MULTISYSTEM, it is a battery charger suitable for any type of batteries (both traction and starter, sealed or lead acid).

It is easy to program through the keyboard and the display.

The operator sets three charging cycle parameters ("IU" cycle):

- maximum battery voltage during the charging phase
- constant current
- time (max. 50 hours)

It offers great flexibility advantages:

- it is possible "refresh" full pallets, connecting them in series or in parallel, according to customer preferences
- it is possible to recharge 6V, 8V, 12V, 24V, 36V, 40V, 48V batteries and any intermediate voltage value
- it is possible to use it as a replacement for other battery chargers (KEYBOARD BLOCK function)
- it can be easly carreid to the customer in order to try to recover "sulphated" batteries

Single-phase supply:

 correct cherge level even when supply voltage fluctuates from 185V to 265V frequency 50/60Hz

Two models are available:

• code: **PSW.MS.1**

- programmable voltage: from 6V to 32V
- programmable constant current: from 3A to 40A
- code: PSW.MS.2
 - programmable voltage: from 12V to 64V
 - programmable constant current: from 3A to 30A



It is supplied with battery connection clamps and instruction manual with hints on how to use it.

	VDC PROGRAMM	MABLE OUTPUT 9 0.1V	I	DC PROGRAMMA		MINUMUM VOLTA-	WEIGHT	DIMENSIONS (mm)		
CODE	Min.	Max.	Min.	Max.	ldc out programmable	GE FOR CHARGE	Kg	L	W	Н
PSW.MS.1	6V	32V	ЗA	from 40A to 29V	35A over 29V	3,5V	4,5	295	220	110
PSW.MS.2	12V	64V	3A from 30A to 58V		25A over 58V	7,0V	4,5	295	220	110

ACCESSORIES

DC CONNECTORS (battery connection)

CODE		Model	
	00200001	SB50 50A BATTERY GREY PLUG	
	00200002	SB50 50A BATTERY RED PLUG	
E CONTRACTOR	00200030	SBE160 160A BATTERY RED PLUG	
	00200033	SBE160 160A BATTERY GREY PLUG	
	00200039	SB120 120A BATTERY RED PLUG	

CODE		Model	
	00200040	SB175 175A BATTERY GREY PLUG	
	00200042	SB175 175A BATTERY RED PLUG	
	00200043	SB175 175A BATTERY BLUE PLUG	
	00200082	DIN 80A male BATTERY PLUG	
	00200083	DIN 160A male BATTERY PLUG	

CC	CODE Model	
	00200084	DIN 320A male BATTERY PLUG
	00200200	Schaltbau male LV80 BATTERY PLUG
	00200201	Schaltbau male LV160 BATTERY PLUG
	00200202	Schaltbau male LV320 BATTERY PLUG
T	00200150	FT80 EURO 80V male BATTERY PLUG

DISTILLED WATER 10LT. TANK



ACCESSORIES

POLE PROTECTION







CODE	KIT QUANTITY
CPM6	10 pairs
CPM8	10 pairs
CPMORS	10 pairs

AUTOMATIC REFILLING CAPS



00300000



00300005

00300120

CODE	REFILLING CAPS
00300000	Cap automatic refilling "SCREW"
00300005	Cap automatic refilling "BAYONET"
CODE	CAPS ACCESSORIES
00300120	Floating

ADAPTORS



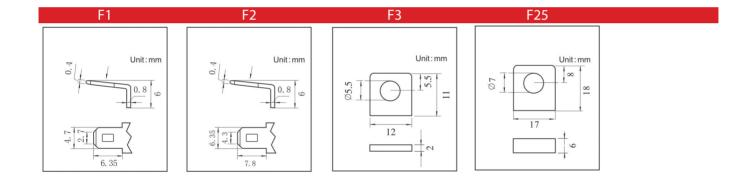
KIT.AP.M6 - KIT.AP.M8

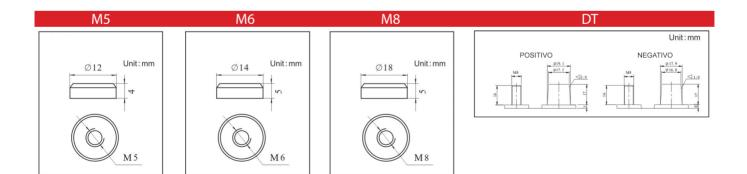


KIT.AP.STUD

CODE	Suitable for	KIT QUANTITY
KIT.AP.M6	terminal M6	10 pieces
KIT.AP.M8	terminal M8	10 pieces
KIT.AP.STUD	screw terminal m8	1 piece
Adaptor TROJAN "AP" positive		1 piece
Adaptor TROJAN "AP" negative		1 piece







ACCESSORIES

PRACTICAL ADVICE ON LEAD-ACID BATTERIES

- 1. ALWAYS choose the battery suitable for the application (choose from the available ranges) and setting the model depending on use.
 - Better battery life over time.
 - Any problems are covered by the guarantee.
 - On the contrary, wrong choices are NOT covered by the warranty and affect the battery life.
- 2. ALWAYS use the batteries in adequately ventilated places with temperatures compatible with the characteristics of the batteries (see data sheet).
- 3. CONNECTION OF TWO BATTERIES IN SERIES
 - You get a battery with the same capacity, but with double voltage.
 - **With the connection in series:**
 - DON'T use batteries of different brands or ages.
 - Check periodically (3-4 times a year) the OCV (Open Circuit Voltage) of the individual batteries. Any problems on a single battery can have an impact on the other batteries.
 - Perform the equalization.
 - Use cables with adequate section.
 - Alternate the position of the batteries 2-3 times a year.
- 4. CONNECTION OF TWO BATTERIES IN PARALLEL
 - You get a battery with the same voltage, but with double the capacity.
- Use batteries in parallel can be dangerous, then, if necessary, interface with U.B.S.
 Correctly size batteries according to their discharge current (see battery data sheets): current
- discharge beyond the limits indicated will immediately invalidate any warranty.
- 6. Carefully tight the poles screws, according to what follows:
 - M5 terminal: 5,9/6,1 Nm
 - M6 terminal: 11,9/12,1 Nm
 - M8 terminal: 22,5/23,2 Nm
 - M10 terminal: 24,5/27,0 Nm

Overheating of the poles due to incorrect tightening is not covered by the warranty.

- 7. AVOID any short circuit between the battery poles.
- 8. Use chargers with suitable charging curves (see battery data sheets). In AGM deep-cycle applications is recommended the IUIa charge cycle if more than two batteries are connected in series. In STAND-BY application the use of push-button hold charging cycles is recommended. NEVER interrupt the refilling cycle. ALWAYS wait for the charging cycle to finish automatically. Incomplete recharges will avoid the warranty.
- 9. Periodically discharge the batteries (better once a month) completely (up to 80%).
- 10. ALWAYS recharge the batteries immediately after discharge.
- 11. For long periods of disuse, recharge the batteries periodically (at least once a month).
- 12. Deep-cycle batteries may only be used once per day, 220 cycles per year. Any other use, unless agreed in writing, will invalidate the warranty.
- 13. In ALL lead acid batteries (YUASA), the electrolyte level must be checked monthly. The plates must be always completely submerged. If necessary, add only distilled water after recharging. If the battery is equipped with an automatic topping up system, it is important to disassemble it and remove any deposits at least once a year. At the same time, check that the floats are working properly.
- 14. Prevent and remove eventual oxidation on the poles. It is recommended the use of rubber end covers.
- 15. On our website www.unionbatteryservice.it are available all the general warranty conditions

REFRESH	RESH CHARGES FOR BATTERIES AT STOCK		
	(ZL, ZGL, ZPC, ZLS)	(YUASA)	
Storage temperature: between 10°C and 20°C	Every 9 months	Every 3 months	
Storage temperature: between 20°C and 30°C	Every 6 months	Every 2 months	
Storage temperature: between 30°C and 40°C	Every 3 months	Every month	



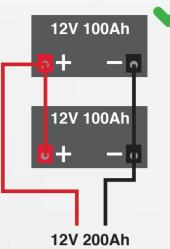
U.B.S. UNION BATTERY SERVICE s.r.l. unipersonale Via Alessandro Volta

25015 Desenzano del Garda (Bs) – Italia Tel +39 030 9904570 - Fax +39 030 9902207 info@unionbatteryservice.it www.unionbatteryservice.it www.mbc.energy

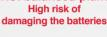
1 10 100

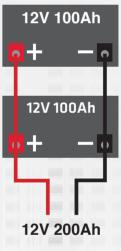






PARALLEL CONNECTION
 Not balanced plant





• SERIES CONNECTION • Always recommendable when it is possible

